

Why choose Coral?



Yorkshires Favourite

Established for nearly 30 years, Coral Windows & Conservatories have become a customer favourite and market leading company within Yorkshire.

From our humble beginnings we have focussed on putting our customers first and providing excellent service. We do not employ 'hard sell' tactics and will never talk you into a sale. The choice is always yours.

At our head office in Bradford you will find our manufacturing plant and showroom, which is one of the largest in the region. You can visit all our showrooms seven days a week and view a full range of our products at your leisure and enjoy a warm drink and a biscuit if you wish. You will also find our other showrooms across the county in Leeds, Wakefield and Huddersfield, if Bradford is not convenient. We would love to see you at any of our showrooms to show you how new windows, doors or a conservatory/orangery can transform your home.

No Deposit - No Stage Payments

To give you peace of mind about the quality of our products and installation, all the work we undertake, no matter how large or small, is carried out on a no upfront payment basis.

Our customers are not asked for a deposit or stage payments, you only pay on completion of the installation.

You can also get the product you love, and spread the cost into affordable fixed monthly payments.

Credit is subject to status and affordability. Terms and conditions apply and please ask for details.



Good looks that stand the test of time

Feature Image: Callisto Solid Golden Oak with Golden Oak frame



The Coral Contemporary range of composite doors offer the look and feel of a timber door without any of the inherent problems, such as cracking, bowing or twisting. They have a high security reinforced core, which offers excellent strength and thermal performance, and a durable Glass Reinforced Plastic (GRP) skin to protect from the elements.

GRP is the same material that is used to make the hull of lifeboats – demonstrating just how tough it really is!

Unlike timber, composite doors are incredibly low maintenance, an occasional wipe over with a damp cloth will restore it to its original finish. Manufactured using the finest components, the Coral Contemporary range of composite doors are amongst the leading composite doors on the market today.

Weather Resistant

Coral composite doors have undergone stringent weather testing and are designed to perform in even the most extremes of weather conditions, providing excellent protection from the elements.

A double sealed outerframe and uPVC edgebanding not only helps improve thermal efficiency, it keeps the worst of the British weather at bay too.

Thermal Performance

As energy costs continue to rise, choosing a door that keeps in the heat and keeps out the cold is now more important than ever and our composite doors are amongst the most energy efficient on the market today.

The warm foam core of the Coral composite doors allows them to have a significantly better 'U' value than traditional timber doors and steel doors.

Our entire range meets with the requirements of the current Building Regulations to keep your home warmer and help reduce your energy bills.

Ariel

Colour: Blue

Shown with 1.5m Square Handle



Carina

Colour: Red

Shown with 1.2m Round Handle



Corvus

Colour: Cotswold Blue Shown with 1.5m Square Handle



Nova

Colour Slate Grey
Shown with 1.2m Round Handle



Callisto

Style shown: Solid Colour: Green

Shown with 1.2m Round Handle



Luna

Style shown: Solid

Colour: Anthracite Grey

Shown with 1.5m Square Handle



Vega

Colour: Blue

Glazing: Bullion

Shown with 1.2m Round Handle

Available with or without vertical grooves



Saros

Colour: Black

Glazing: Stippolyte

Shown with 1.5m Square Handle

Available with or without vertical grooves



Stippolyte Glazing can be used in side & top frames


Orion

Style Shown: Central Glazing

Colour: Black Glazing: Abstract

Available as left/Right/Central Shown with 1.2m Round Handle

Available with or without vertical grooves



Phoenix

Colour: Blue Glazing: Glacier

Shown with 1.5m Square Handle

Available with or without vertical grooves



Abstract Glazing is sandblasted with clear lines

Glacier Glazing is sandblasted with clear borders

Phoenix

Colour: Green Glazing: Glacier

Shown with 1.2m Round Handle

Available with or without vertical grooves



Glacier Glazing is sandblasted with clear borders

Neptune Style Shown: Glazed Central

Colour: Red Glazing: Deco

Available as Left/Right/Central Shown with 1.5m Square Handle

Available with or without vertical grooves



Deco Glazing is sandblasted with clear lines Glacier Glazing is also available in Neptune door styles


Neptune

Style shown: Glazed Right

Colour: Blue Glazing: Aurora

Available as Left/Right/Central Shown with 1.5m Square Handle

Available with or without vertical grooves



Aurora Glazing is sandblasted with clear lines Glacier Glazing is also available in Neptune door styles

Carina

Style shown: Glazed Right Colour: Moondust Grey

Glazing: Opal

Available as Left/Right/Central Shown with 1.5m Square handle



Opal Glazing is sandblasted & can be used in side & top frames

Callisto

Style shown: Glazed Colour: Rosewood Glazing: Sphere

Shown with 1.2m Round Handle



Scorpius

Style shown: Glazed Right

Colour: Black Glazing: Deco

Shown with 1.5m Square Handle Available as Left/Right/Central

Available with or without vertical grooves



Sphere Glazing is sandblasted with clear lines

Deco glazing is sandblasted with clear lines

10

Scorpius
Style shown: Glazed Central

Colour: Golden Oak Glazing: Vortex

Available as Left/Right/Central Shown with 1.2m Round Handle

Available with or without vertical grooves



Luna

Style shown: Glazed Right

Colour: Rosewood Glazing: Glacier

Available as Left/Right

Shown with 1.5m Square Handle



Vortex Glazing is sandblasted with clear lines

Glacier Glazing is sandblasted with clear borders

Sirius

Colour: Black Glazing: Glacier

Shown with 1.2m Round Handle

Available with or without vertical grooves



Astral

Style shown: Glazed Right Colour: Chartwell Green

Glazing: Glacier

Shown with 1.2m Round Handle




Glacier Glazing is sandblasted with clear borders

Glacier Glazing is sandblasted with clear borders

Door Colour Options

Our colour collection has been specially designed to help you put together the perfect colour palette for your door. Every home is different and our beautiful range of colours combines both muted heritage shades and bolder vibrant options, to harmonise with your home and to keep it looking good for years to come. All doors come with a colour matching weatherbar.

Doors are supplied with a white internal colour as standard, however, coloured both sides is available on request.



All glazed units in Coral Composite Doors have black warm-edged spacer bar for added energy efficiency All Obscure glass shown above can be used in Corals Doors including side and top frames. Door colours are a guide and are only as accurate as the printing process allows. Pictures are for illustration purposes only.

Technical Information

Door Slab

The Coral composite door has GRP fibreglass skins with a Reinforced Core, and will retain its shape even under the most demanding of conditions.

The Core is built into the centre, in such a way that it forms an integral part of the door.

This achieves a stiffer, more secure door leaf that will never bulge or rot.



High Security Auto-Lock System

The Coral contemporary door has a High Security lock that is very easy to operate. Simply shutting the door engages a trigger which automatically fires all the locking points.

Three latches are triggered and ensure immediately permanent and evenly high gasket compression. The door closes absolutely tightly over the entire door height, leaving draughts and moisture outside and the warmth stays inside.

Unlike competitor products that require multiple turns of keys to lock and unlock, You can always be sure that when a Coral Contemporary door is closed, the deadbolt & twin security hooks are engaged. Simply turn the key to unlock.

ULTION WXM High Security Locking Cylinder.

The Coral contemporary door is fitted with the ULTION WXM High Security 3 Star Diamond standard lock cylinder. When Ultion detects an attack it activates Lockdown Mode. A hidden firing pin in Ultion's core secures the central cam and stops the intruder being able to open the door.

The Coral Contemporary door can be locked and unlocked internally via a thumb turn mechanism for ease of use.

The Ultion cylinder has online key control security and has a £1000 security guarantee if entry is gained through snapping the cylinder.



Option 1 Option 2 30mm 40mm

Marine Grade Stainless Steel Furniture

The Coral contemporary door is fitted with marine grade stainless steel furniture to avoid corrosion from weather.

The contemporary handles are always fitted on both sides of your door (back to back) and are available in two styles.

Option 1: 30mm Diameter circular stainless steel handle 1.2 metres long.

Option 2: 40mm wide Rectangular stainless steel handle 1.5 metres long.



Stainless Steel Letter Plate (where chosen)



The Coral Fish. The fish lives in the Coral reef and feels safe and secure. In nature the fish protects the Coral. In our hands the Coral customer is safe and secure. In return, the customer gives life to Coral.

0800 669955 www.coralwindows.co.uk